# **AVALANCHE-120MONO**





YYZ Avalanche series is a Surface mounted flood luminaire with very low glare rating while reducing light pollution and specially designed for landscapes and in unique structure design shapes. They are made up of die-cast aluminum body and housing covered by anti-corrosion resistant with marine grade stainless steel. It can achieve the desired effect in a wide range of applications and can be applicable in highlighting architectural facades, landscapes, trees, etc

# FEATURES

MATERIAL
FINISH
RATED POWER
WORKING VOLTAGE
BEAM ANGLE
MOUNTING
CONNECTION
LAMP LIFE
DIMENSIONS
OPERATION TEMP
STORAGE TEMP
CONTROL

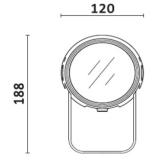
Die-cast aluminum Black /White 12W, 18W, 24W, 30W 24V DC, 100~277V AC, 50/60Hz  $3^{\circ}/7^{\circ}/15^{\circ}/40^{\circ}/60^{\circ}$ Surface mount Outdoor rated connections 50,000 hrs Ø120 x 100 x 188 mm -30° C - +50° C -20° C - +50° C On/Off, Dali

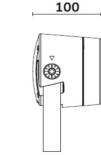


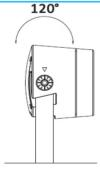
### **ELECTRICAL DATA**

POWER CONSUMPTION	12W, 18W, 24W, 30W
SUPPLY VOLTAGE	100~277V AC, 50/60Hz
CRI	85+
COLORS	2700K, 3000K, 4000K, 5000K
LUMEN	85-95lm/W

## DRAWING







# ORDERING LOGIC

PRODUCT	WATTAGE	COLOR TE	MPERATURE	INPUT	VOLTAGE		OPTIC	2	FINISH	CONTROL	ACCESSORIES
AVL 120	12 - 12W	(CT27)	2700K	DC -	24V DC	3	-	3°	BK - Black	SW - ON/OFF	HCL - Honey Louve
	18 - 18W	(CT30)	3000K	AC - 10	0~277VAC	7	-	7°	WH - White	DA - Dali	CWL - Cow
	24 - 24W	(CT40)	4000K			15	-	15°			
	30 - 30W	(CT50)	5000K			40	-	40°			
						60	-	60°			

Sample: AVL 120 - 12 - CT27 - DC - 3 - BK - SW - HCL