# RECESSED LINEAR DOWNLIGHT- TRIM



















8/11

YYZ Linear Recessed downlight are rectangular shaped luminaire which provides two different light distribution options to lighting designs, flexible lighting solution with high illumination and visual comfort. Linear light is an ideal solution for high requirements of glare control which  $can \, be \, applied \, in \, of fices, public \, area, commercial \, area, restaurants, and \, other \, applications.$ 

#### **FEATURES**

MATERIAL Aluminum White **FINISH** RATED POWER 8/11 W

AC220 - 240 V 50/60Hz WORKING VOLTAGE RATED CURRENT 180 mA / 250 mA

NO OF LED 3 LED

Narrow, Medium, Wide, Ovel Flood RADIANCE ANGLE

MOUNTING Ceiling recessed

CONNECTION Indoor rated connections

LAMP LIFE 35000 - 50000 hrs

119x61x97mm(cutout110x50mm) **DIMENSION** 

**OPERATIN TEMP** -20° C - +50° C

On/Off, 1-10V, Dali, Triac CONTROL

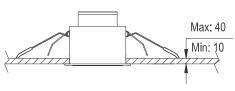
#### **ELECTRICAL DATA**

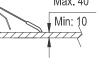
POWER CONSUMPTION 8/11 W

SUPPLY VOLTAGE AC220 - 240 V 50/60Hz 2700K / 3000K / 4000K **COLORS** 

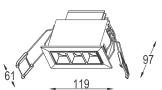
CRI

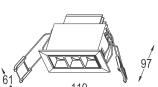
### **DIMENSION**























Regular Darklight

Optional Black





## **ORDERING LOGIC**

LRD Series

PRODUCT	WATTAGE	BEAM ANGLE	COLOR TEMPERATURE	CONTROL	FINISH	CRI	CUSTOM
LRD TRIM	8 - 8W	N - Narrow	(CT27) 2700K	ND - ON/OFF	BK - Black	H - High(90)	XX - XXX
	11 - 11W	M - Medium	(CT30) 3000K	TR - TRIAC	WH - White		
		W - Wide	(CT40) 4000K	AN - 1-10V			
		O - Ovel Flood		DA - DALI			

Sample: LRD TRIM - 8 - N - CT27 - ND - BK - H - XX