WET RATED LFX SPEC SHEET - DELUXE SERIES

LFX-W-09.60-CTXX-2835-Z3-60-24V-CV-10-H-1-HT-RMTLWL05















YYZ LFX IP54 series flexible linear LED light strips is simple, effective solution for a wide range of lighting applications where crisp, single color light is desired. This wet rated series is suited to most applications requiring high levels of light, the most common of which is as under cabinet/shelf and room lighting. The thermal efficiency of this LED strip means it does not require a heatsink allowing it to be mounted to almost any smooth hard surface.

FEATURES

LIGHT SOURCE 2835 Led LED QUANTITY 60 Leds / mtr White PCB FINISH WORKING VOLTAGE 24 Volts RATED CURRENT 200mA / mtr RATED POWER 9.6W / mtr RADIANCE ANGLE 120° LAMP LIFE 30000 hrs

MOUNTING 3M tape on the back
CONNECTION Hardwired tails
CUTTING INCREMENTS Every 100 mm/ 6 leds

DIMENSIONS 8, 10mm X 5000mm X 3.0mm(PCB)

MAX DAISY RUN 5 mtr TYPICAL LUMENS 99lm/W



COLORS

POWER CONSUMPTION 9.60W
SUPPLY VOLTAGE 24 Volts
SUPPLY CURRENT 200mA

BINNING TOLERANCE 2250K-2475K (BIN:22B) / 2700K-2830K (BIN:WK2,WP2) /

2830K-3040K (BIN:WK3,WP3)

3900K-4258K (BIN:NK2,NP2) / 6000K-7034K (BIN:PK5,PK6) White: 2200K / 2700K / 3000K / 3500K/ 4000K / 5000K/ 6000K

Unique colors: Red / Green / Blue / Custom

CRI 90 LEDS / 3.3FT 60



IP 54(Wet series)














COLOR TEMPERATURE DATA

White		Lume	ens/mtr	Cole	ors	Lumens/mtr		
2200K	(CT 22)	851	(CT 22)	RED	(CT RD)	335	(CT RD)	
2700K	(CT 27)	870	(CT 27)	BLUE	(CT BL)	174	(CT BL)	
3000K	(CT 30)	898	(CT 30)	GREEN	(CT GR)	918	(CT GR)	
3500K	(CT 35)	917	(CT 35)	CUSTOM	(## ##)			
4000K	(CT 40)	946	(CT 40)					
5000K	(CT 50)	964	(CT 50)					
6000K	(CT 60)	993	(CT 60)					



WET RATED LFX SPEC SHEET - DELUXE SERIES



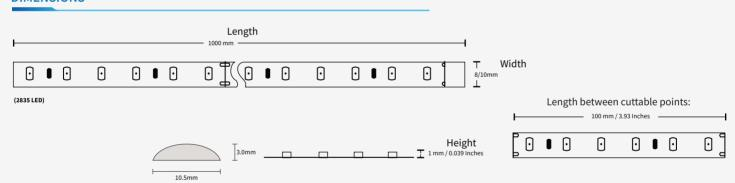


ORDERING LOGIC

PRODUCT SERIES	ТҮРЕ	POWER	COLOR TEMPERATURE	LED TYPE	BIN	NO. OF LED	VOLTAGE	CIRCUIT	РСВ	CRI	NO OF LED ROWS	CONNECTION	
	W - WET RATED (IP54)	09.60 - 9.6W	(CT22) 2200K (CT27) 2700K (CT30) 3000K (CT35) 3500K (CT40) 4000K	2835 Z3	Z3	3 60 - 60 LEDs/mtr	24-24V	CV-Constant voltage	08 - 8mm 10 - 10mm	H - HIGH (90)	1 HT - Hardwin IC - Indoor Co		
			(CT40) 4000K (CT50) 5000K (CT60) 6000K (CTRD) RED					MODEL	COLOR CONTROL	LIGHT EMITTING DIRECTION	LED POWER	PCB COLOR	LENGTH PER REEL
			(CTGR) GREEN (CTBL) BLUE (####) Custom					R - Regular	M - Mono	Т - Тор	L - Low	W - White B - Black	L05 - 5mtr

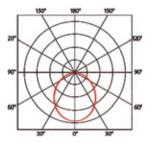
Sample: LFX - W - 09.60 - CT XX - 2835 - Z3 - 60 - 24 - CV - 08 - H -1 - HT - RMTLWL05

DIMENSIONS




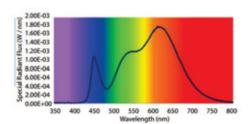
DIAGRAM

Polar Curve



BIN Details (CIE 1931)





Spectral Radiant Flux V S Wavelength

^{*} To be installed with suitable aluminum extrusion for heat dissipation.