PARKING GARAGE LIGHT



PGL







YYZ Parking garage light is constructed in die-cast aluminum housing with machined light guiding lens to ensure wide distribution. This surface mounted fixtures will satisfy the needs of your parking area with increased illumination, ideal color and temperature, along with huge energy savings. These lights cast widespread, uniform light to diminish shadows and improve visibility for pedestrians and vehicles.

FEATURES

Die-cast aluminum body MATERIAL

White, Bronze FINISH 30/45/70W RATED POWER WORKING VOLTAGE 120-277VAC LED QUANTITY 256Nos 274° RADIANCE ANGLE

MOUNTING Surface mounted

CONNECTION Outdoor rated connections

60,000 Hrs LAMP LIFE

355.4x 355.4 x 109mm DIMENSION **OPERATIN TEMP** -30° C - +50° C STORAGE TEMP -10° C - +60° C CONTROL On/Off, 0-10V, Dali

4.228Kg WEIGHT

Motion Sensor/ Daylight Sensor, Emergency Light **ACCESSORIES**

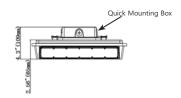


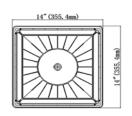
POWER CONSUMPTION 30/45/70W SUPPLY VOLTAGE 120-277VAC

3000K, 4000K, 5000K **COLORS**

CRI 80+

DIMENSIONS





LUMEN OUTPUT

3460 lms PGL-30 PGL-45 5190 lms PGL-70 8070 lms

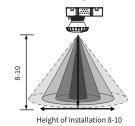









Motion Sensor Coverage







Trunnion Mounting Bracket (TMB) Option

ORDERING LOGIC

PRODUCT	No of LED	WATTAGE	COLOR TE	MPERTURE	INPUT VOLTAGE	OPTIC	FINISH	CONTROL	ACCESSORIES
PARKING GARAGE LIGHT	256 - 256	30 - 30W	(CT 30)	3000K	120-277VAC	274°	BR - Bronze	On/OFF	MSI - Motion Sensor
- (PGL)		45 - 45W	(CT 40)	4000K			WH - White	0-10V	ELI16W - Emergency Light
		70 - 70W	(CT 50)	5000K				DALI	
			(CTXX)	CUSTOM					

Sample: PGL - 256 - 30 - CT30 - 120 -277 - 274 - BR - ON/OFF - MSI

MSI - MOTION SENSOR INTEGRATED MICROWAVE / SINGLE CIRCUIT, 0-100% STEPS